



SUPERBIKE
Practice 1

Date: **30/09/16**
Event: **P05**
Weather: **Mostly cloudy - 11.4C**
Track: **Wet - Temp: 14.9C**

Started at: **10:23:13**
Laps: **25 Min**
Starters: **14**
Printed at: **10:55**

CLASSIFICATION

| Pos | No | Gr | Name | Class | Machine | Fastest Lap | On Lap | Behind Prev | Behind Leader | Top Speed |
|-----|----|----|---|-------|-----------------|-------------|----------|-------------|---------------|-----------|
| 1 | 17 | A | Troy HERFOSS (NSW) / Crankt Protein Honda Racing / Motul | | Honda CBR RR SP | 1:36.062 | 4 of 4 | | | 224 |
| 2 | 27 | A | Jamie STAUFFER (NSW) / Crankt Protein Honda Racing / Motul | | Honda CBR RR SP | 1:37.568 | 6 of 6 | 1.506 | 1.506 | 216 |
| 3 | 14 | A | Glenn ALLERTON (NSW) / Yamaha Racing Team / Yamaha Motor Australia | | Yamaha YZF-R1 | 1:38.965 | 10 of 10 | 1.397 | 2.903 | 228 |
| 4 | 65 | A | Cru HALLIDAY (VIC) / Yamaha Racing Team / Yamaha Motor Australia | | Yamaha YZF-R1 | 1:40.088 | 11 of 12 | 1.123 | 4.026 | 228 |
| 5 | 1 | A | Mike JONES (QLD) / Ducati Australia / Motul / Pirelli / QBE / Aust. Outdoor Living / Gibson Freight | | Ducati Panigale | 1:40.180 | 10 of 12 | .092 | 4.118 | 222 |
| 6 | 25 | A | Daniel FALZON (SA) / JD Racing / Caterpillar / Mainline Dyno | P | Yamaha YZF-R1 | 1:40.507 | 7 of 11 | .327 | 4.445 | 229 |
| 7 | 33 | A | Sloan FROST (NZ) / Next Gen Motorsports / Next Gen Motorsports | P | Suzuki GSX-R | 1:40.559 | 11 of 13 | .052 | 4.497 | 221 |
| 8 | 3 | A | Ryan HAMPTON (NZ) / Next Gen Motorsports / Hampton M-cycles / Nitron Susp. / Pirelli / Revit Shoei | P | Suzuki GSX-R | 1:44.501 | 5 of 11 | 3.942 | 8.439 | 215 |
| 9 | 86 | A | Beau BEATON (NSW) / Racers Edge Perform. / Craig McMartin Racing / North Coast V-Twins / Suomy | P | Ducati Panigale | 1:46.775 | 5 of 5 | 2.274 | 10.713 | 214 |
| 10 | 77 | A | Adam SENIOR (WA) / Consent2Go / Silkolene / Senior Engineering / Hydroquip Pumps | P | Yamaha YZF-R1 | 1:48.066 | 2 of 2 | 1.291 | 12.004 | 190 |
| 11 | 78 | B | Nathan SPITERI (VIC) / Livson TBR Racing / Konnect / Workwearhub / Repsol Oil / RST / LS2 Helmets | P | Honda CBR RR SP | 1:49.032 | 3 of 3 | .966 | 12.970 | 180 |
| 12 | 88 | B | Brendan SCHMIDT (VIC) / Peter Stevens / Fat Bobs Bat & Grill / Newturf Australia | P | Kawasaki ZX10R | 1:49.714 | 7 of 7 | .682 | 13.652 | 189 |
| 13 | 23 | B | Peter BERRY (VIC) / Livson TBR Racing / Volcanic Creative / Workwearhub / Repsol Oil / DM Racing | P | Kawasaki ZX10R | 1:59.032 | 4 of 5 | 9.318 | 22.970 | 170 |
| 14 | 21 | A | Joshua WATERS (VIC) / Team Apex Motorsport / Custom Plates | P | Yamaha YZF-R1 | 2:02.220 | 1 of 1 | 3.188 | 26.158 | 201 |

Current best lap for SBK class - 1:13.826 by Troy HERFOSS (NSW) on a Honda CBR RR SP set on 06/08/16

Scott Laing

Chief Time Keeper - Scott Laing


Tom Williams

Clerk of Course - Tom Williams



Computime Race Timing Systems Pty Ltd © 1996
Licensed to Computime Race Timing Systems
www.computime.com.au

COMPUTIME RACE TIMING SYSTEMS PTY LTD
9 Timber Lane, Glen Waverley, Vic 3150. Ph : 0418 17 13 17
E-mail : scott@computime.com.au



2016



AUSTRALIAN SUPERBIKE CHAMPIONSHIP

PRESENTED BY



Winton Park Raceway - Vic



Round 6 Sept 30 - Oct 2



SUPERBIKE Practice 1

Started at: 10:23:13
Laps: 25 Min
Starters: 14
Printed at: 10:55

Date: 30/09/16
Event: P05
Weather: Mostly cloudy - 11.4C
Track: Wet - Temp: 14.9C

LAP TIMES

| No | Name | Lap 1 | Lap 2 | Lap 3 | Lap 4 | Lap 5 | Lap 6 | Lap 7 | Lap 8 | Lap 9 | Lap 10 |
|----|-----------------------|-----------------|-----------------|-----------------|-----------------|-----------------|-----------------|-----------------|----------|----------|-----------------|
| 1 | Mike JONES (QLD) | 2:20.981 | 1:51.055 | 1:46.864 | 1:47.591 | 1:43.179 | 3:48.417 | 1:57.129 | 1:44.714 | 1:42.779 | <u>1:40.180</u> |
| | | 10 | 1:40.529 | 1:42.229 | | | | | | | |
| 3 | Ryan HAMPTON (NZ) | 2:04.252 | 1:46.794 | 1:45.678 | 1:44.955 | <u>1:44.501</u> | 3:01.975 | 2:05.458 | 1:54.850 | 1:48.583 | 1:47.341 |
| | | 10 | 1:46.710 | | | | | | | | |
| 14 | Glenn ALLERTON (NSW) | 1:56.448 | 1:47.508 | 3:03.313 | 1:50.693 | 1:40.753 | 4:34.113 | 3:15.773 | 1:44.229 | 1:39.524 | <u>1:38.965</u> |
| 17 | Troy HERFOSS (NSW) | 1:55.260 | 1:41.751 | 1:37.601 | <u>1:36.062</u> | | | | | | |
| 21 | Joshua WATERS (VIC) | <u>2:02.220</u> | | | | | | | | | |
| 23 | Peter BERRY (VIC) | 2:28.125 | 2:03.057 | 1:59.611 | <u>1:59.032</u> | 1:59.189 | | | | | |
| 25 | Daniel FALZON (SA) | 2:02.500 | 1:47.494 | 1:44.897 | 1:42.872 | 1:40.838 | 1:45.718 | <u>1:40.507</u> | 4:57.715 | 1:53.076 | 1:42.664 |
| | | 10 | 1:43.764 | | | | | | | | |
| 27 | Jamie STAUFFER (NSW) | 1:52.673 | 1:43.626 | 1:40.718 | 3:41.896 | 1:41.633 | <u>1:37.568</u> | | | | |
| 33 | Sloan FROST (NZ) | 2:01.614 | 1:51.229 | 1:43.148 | 1:47.245 | 1:43.753 | 1:48.873 | 1:42.465 | 3:49.647 | 1:49.244 | 1:43.454 |
| | | 10 | <u>1:40.559</u> | 1:41.303 | 1:41.818 | | | | | | |
| 65 | Cru HALLIDAY (VIC) | 2:00.853 | 1:48.444 | 1:46.070 | 1:45.722 | 1:43.928 | 1:41.937 | 1:40.762 | 3:40.643 | 1:50.753 | 1:42.754 |
| | | 10 | <u>1:40.088</u> | 1:40.359 | | | | | | | |
| 77 | Adam SENIOR (WA) | 2:00.011 | <u>1:48.066</u> | | | | | | | | |
| 78 | Nathan SPITERI (VIC) | 2:00.510 | 3:38.082 | <u>1:49.032</u> | | | | | | | |
| 86 | Beau BEATON (NSW) | 2:06.395 | 1:55.665 | 4:44.033 | 1:53.387 | <u>1:46.775</u> | | | | | |
| 88 | Brendan SCHMIDT (VIC) | 2:07.475 | 1:53.720 | 1:57.449 | 1:56.706 | 1:53.919 | 1:51.528 | <u>1:49.714</u> | | | |


Chief Time Keeper - Scott Laing

Clerk of Course - Tom Williams



Computime Race Timing Systems Pty Ltd © 1996
Licensed to Computime Race Timing Systems
www.computime.com.au

COMPUTIME RACE TIMING SYSTEMS PTY LTD
9 Timber Lane, Glen Waverley, Vic 3150. Ph : 0418 17 13 17
E-mail : scott@computime.com.au



2016



AUSTRALIAN SUPERBIKE CHAMPIONSHIP

PRESENTED BY



Winton Park Raceway - Vic



Round 6
Sept 30 - Oct 2



SUPERBIKE
Practice 1

Started at: **10:23:13**
Laps: **25 Min**
Starters: **14**
Printed at: **10:55**

Date: **30/09/16**
Event: **P05**
Weather: **Mostly cloudy - 11.4C**
Track: **Wet - Temp: 14.9C**

SPLIT TIMES

| Lap | Split 1 | Split 2 | Split 3 | Split 4 | Lap Time | Spd | Lap | Split 1 | Split 2 | Split 3 | Split 4 | Lap Time | Spd |
|--------------------------------------|---------------|---------------|---------------|---------------|-----------------|-----|--------------------------------------|---------------|---------------|---------------|---------------|-------------------|-----|
| 1 Mike JONES (QLD) (5th) | | | | | | | 10 | 14.112 | 16.454 | 36.283 | 32.116 | 1:38.965 | 228 |
| 1 | 37.521 | 21.721 | 45.097 | 36.642 | 2:20.981 P | | | | | | | | |
| 2 | 16.935 | 19.242 | 40.922 | 33.956 | 1:51.055 | 196 | 17 Troy HERFOSS (NSW) (1st) | | | | | | |
| 3 | 15.635 | 18.038 | 39.653 | 33.538 | 1:46.864 | 208 | 1 | 18.459 | 18.827 | 41.063 | 36.911 | 1:55.260 P | |
| 4 | 15.278 | 17.715 | 38.203 | 36.395 | 1:47.591 | 213 | 2 | 14.868 | 17.052 | 37.801 | 32.030 | 1:41.751 | 215 |
| 5 | 14.927 | 17.672 | 37.902 | 32.678 | 1:43.179 | 218 | 3 | 13.999 | 16.409 | 36.350 | 30.843 | 1:37.601 | 220 |
| 6 | 14.919 | 17.303 | 36.857 | 2:39.338 | 3:48.417 | 213 | 4 | 13.638 | 16.194 | 35.979 | 30.251 | 1:36.062 | 220 |
| 7 | 22.133 | 19.102 | 40.350 | 35.544 | 1:57.129 P | | | | | | | | |
| 8 | 15.533 | 17.715 | 38.559 | 32.907 | 1:44.714 | 207 | 21 Joshua WATERS (VIC) (14th) | | | | | | |
| 9 | 14.948 | 17.425 | 38.091 | 32.315 | 1:42.779 | 211 | 1 | 22.532 | 21.391 | 43.906 | 34.391 | 2:02.220 P | |
| 10 | 14.411 | 16.891 | 37.187 | 31.691 | 1:40.180 | 219 | | | | | | | |
| 11 | 14.423 | 16.736 | 36.987 | 32.383 | 1:40.529 | 222 | 23 Peter BERRY (VIC) (13th) | | | | | | |
| 12 | 14.795 | 17.003 | 37.868 | 32.563 | 1:42.229 | 222 | 1 | 35.210 | 24.305 | 48.059 | 40.551 | 2:28.125 P | |
| 3 Ryan HAMPTON (NZ) (8th) | | | | | | | | | | | | | |
| 1 | 24.308 | 22.525 | 42.904 | 34.515 | 2:04.252 P | | 2 | 18.004 | 22.201 | 44.455 | 38.397 | 2:03.057 | 166 |
| 2 | 15.962 | 18.663 | 38.641 | 33.528 | 1:46.794 | 188 | 3 | 17.235 | 21.174 | 43.497 | 37.705 | 1:59.611 | 156 |
| 3 | 15.546 | 19.023 | 37.868 | 33.241 | 1:45.678 | 191 | 4 | 17.332 | 20.879 | 43.744 | 37.077 | 1:59.032 | 165 |
| 4 | 14.997 | 17.517 | 39.047 | 33.394 | 1:44.955 | 199 | 5 | 17.334 | 21.121 | 43.503 | 37.231 | 1:59.189 | 169 |
| 5 | 15.267 | 18.049 | 38.250 | 32.935 | 1:44.501 | 204 | 25 Daniel FALZON (SA) (6th) | | | | | | |
| 6 | 15.155 | 18.351 | 38.812 | 1:49.657 | 3:01.975 | 208 | 1 | 24.638 | 20.474 | 42.178 | 35.210 | 2:02.500 P | |
| 7 | 25.809 | 20.692 | 42.043 | 36.914 | 2:05.458 P | | 2 | 16.835 | 18.271 | 39.025 | 33.363 | 1:47.494 | 196 |
| 8 | 17.140 | 19.221 | 41.973 | 36.516 | 1:54.850 | 172 | 3 | 15.314 | 18.033 | 38.747 | 32.803 | 1:44.897 | 219 |
| 9 | 16.208 | 18.649 | 39.831 | 33.895 | 1:48.583 | 187 | 4 | 14.688 | 17.398 | 38.102 | 32.684 | 1:42.872 | 225 |
| 10 | 15.340 | 18.307 | 40.472 | 33.222 | 1:47.341 | 205 | 5 | 14.434 | 17.125 | 37.467 | 31.812 | 1:40.838 | 229 |
| 11 | 15.126 | 18.104 | 39.850 | 33.630 | 1:46.710 | 205 | 6 | 15.419 | 18.194 | 39.921 | 32.184 | 1:45.718 | 221 |
| 14 Glenn ALLERTON (NSW) (3rd) | | | | | | | 7 | 14.412 | 17.082 | 37.415 | 31.598 | 1:40.507 | 227 |
| 1 | 20.360 | 19.541 | 41.075 | 35.472 | 1:56.448 P | | 8 | 15.114 | 17.890 | 40.990 | 3:43.721 | 4:57.715 | 228 |
| 2 | 15.705 | 18.804 | 39.435 | 33.564 | 1:47.508 | 220 | 9 | 21.143 | 18.981 | 40.167 | 32.785 | 1:53.076 P | |
| 3 | 14.811 | 17.816 | 45.546 | 1:45.140 | 3:03.313 | 222 | 10 | 15.107 | 17.346 | 38.208 | 32.003 | 1:42.664 | 225 |
| 4 | 21.702 | 18.750 | 38.201 | 32.040 | 1:50.693 P | | 11 | 14.631 | 17.603 | 38.835 | 32.695 | 1:43.764 | 227 |
| 5 | 14.462 | 17.039 | 37.544 | 31.708 | 1:40.753 | 225 | 27 Jamie STAUFFER (NSW) (2nd) | | | | | | |
| 6 | 17.387 | 21.399 | 44.374 | 3:10.953 | 4:34.113 | 223 | 1 | 19.815 | 19.327 | 39.153 | 34.378 | 1:52.673 P | |
| 7 | 19.286 | 17.956 | 40.104 | 1:58.427 | 3:15.773 P | | 2 | 16.015 | 17.314 | 36.691 | 33.606 | 1:43.626 | 189 |
| 8 | 17.680 | 17.448 | 37.704 | 31.397 | 1:44.229 P | | 3 | 14.839 | 17.153 | 36.759 | 31.967 | 1:40.718 | 206 |
| 9 | 13.905 | 16.851 | 37.030 | 31.738 | 1:39.524 | 226 | 4 | 14.675 | 16.737 | 36.263 | 2:34.221 | 3:41.896 | 215 |
| | | | | | | | 5 | 17.001 | 17.193 | 36.146 | 31.293 | 1:41.633 P | |

Scott Laing

Chief Time Keeper - Scott Laing


Tom Williams

Clerk of Course - Tom Williams



Computime Race Timing Systems Pty Ltd © 1996
Licensed to Computime Race Timing Systems
www.computime.com.au

COMPUTIME RACE TIMING SYSTEMS PTY LTD
9 Timber Lane, Glen Waverley, Vic 3150. Ph : 0418 17 13 17
E-mail : scott@computime.com.au



2016



AUSTRALIAN SUPERBIKE CHAMPIONSHIP

PRESENTED BY



Winton Park Raceway - Vic



Round 6 Sept 30 - Oct 2



SUPERBIKE Practice 1

Started at: 10:23:13
Laps: 25 Min
Starters: 14
Printed at: 10:55

Date: 30/09/16
Event: P05
Weather: Mostly cloudy - 11.4C
Track: Wet - Temp: 14.9C

SPLIT TIMES

| Lap | Split 1 | Split 2 | Split 3 | Split 4 | Lap Time | Spd | Lap | Split 1 | Split 2 | Split 3 | Split 4 | Lap Time | Spd |
|------------------------------------|---------------|---------------|---------------|---------------|-----------------|-----|--|---------------|---------------|---------------|---------------|-----------------|-----|
| 6 | <u>14.477</u> | 16.738 | <u>35.576</u> | <u>30.777</u> | <u>1:37.568</u> | 216 | 12 | <u>14.114</u> | <u>16.965</u> | <u>37.148</u> | 32.132 | 1:40.359 | 228 |
| 33 Sloan FROST (NZ) (7th) | | | | | | | 77 Adam SENIOR (WA) (10th) | | | | | | |
| 1 | 23.970 | 21.170 | 41.663 | 34.811 | 2:01.614 P | | 1 | 21.905 | 20.479 | 41.662 | 35.965 | 2:00.011 P | |
| 2 | 16.448 | 18.412 | 43.496 | 32.873 | 1:51.229 | 185 | 2 | <u>16.357</u> | <u>18.782</u> | <u>39.019</u> | <u>33.908</u> | <u>1:48.066</u> | 180 |
| 3 | 15.033 | 17.668 | 37.856 | 32.591 | 1:43.148 | 219 | 78 Nathan SPITERI (VIC) (11th) | | | | | | |
| 4 | 15.006 | 17.445 | 38.887 | 35.907 | 1:47.245 | 210 | 1 | 24.495 | 20.031 | 41.648 | 34.336 | 2:00.510 P | |
| 5 | 15.463 | 17.531 | 38.587 | 32.172 | 1:43.753 | 199 | 2 | <u>16.301</u> | <u>17.966</u> | 39.358 | 2:24.457 | 3:38.082 | 180 |
| 6 | 15.045 | <u>17.150</u> | 38.562 | 38.116 | 1:48.873 | 214 | 3 | 19.824 | 18.460 | <u>37.596</u> | <u>33.152</u> | <u>1:49.032</u> | P |
| 7 | 15.029 | 17.717 | 38.148 | 31.571 | 1:42.465 | 199 | 86 Beau BEATON (NSW) (9th) | | | | | | |
| 8 | 14.727 | 19.775 | 43.983 | 2:31.162 | 3:49.647 | 221 | 1 | 22.426 | 22.271 | 44.052 | 37.646 | 2:06.395 P | |
| 9 | 19.494 | 17.938 | 39.269 | 32.543 | 1:49.244 P | | 2 | 16.930 | 20.552 | 42.351 | 35.832 | 1:55.665 | 188 |
| 10 | 14.878 | 17.385 | 39.104 | 32.087 | 1:43.454 | 215 | 3 | 15.931 | 19.913 | 41.201 | 3:26.988 | 4:44.033 | 206 |
| 11 | 14.661 | 17.201 | <u>37.370</u> | <u>31.327</u> | <u>1:40.559</u> | 212 | 4 | 18.527 | 19.426 | 41.595 | 33.839 | 1:53.387 P | |
| 12 | <u>14.635</u> | 17.277 | 37.480 | 31.911 | 1:41.303 | 201 | 5 | <u>15.046</u> | <u>18.677</u> | <u>39.304</u> | <u>33.748</u> | <u>1:46.775</u> | 214 |
| 13 | 14.742 | 17.308 | 37.616 | 32.152 | 1:41.818 | 209 | 88 Brendan SCHMIDT (VIC) (12th) | | | | | | |
| 65 Cru HALLIDAY (VIC) (4th) | | | | | | | 1 | 26.253 | 20.337 | 43.654 | 37.231 | 2:07.475 P | |
| 1 | 21.470 | 20.528 | 42.477 | 36.378 | 2:00.853 P | | 2 | 17.196 | 19.238 | 41.355 | 35.931 | 1:53.720 | 163 |
| 2 | 15.843 | 18.175 | 40.656 | 33.770 | 1:48.444 | 208 | 3 | 17.168 | 21.103 | 43.019 | 36.159 | 1:57.449 | 166 |
| 3 | 15.157 | 17.928 | 39.783 | 33.202 | 1:46.070 | 225 | 4 | 16.673 | 19.923 | 43.393 | 36.717 | 1:56.706 | 187 |
| 4 | 15.208 | 17.816 | 39.670 | 33.028 | 1:45.722 | 217 | 5 | 16.890 | 19.430 | 42.305 | 35.294 | 1:53.919 | 172 |
| 5 | 14.690 | 17.816 | 38.941 | 32.481 | 1:43.928 | 226 | 6 | 16.380 | 19.105 | 41.359 | 34.684 | 1:51.528 | 184 |
| 6 | 14.271 | 17.364 | 38.460 | 31.842 | 1:41.937 | 228 | 7 | <u>16.072</u> | <u>18.841</u> | <u>40.206</u> | <u>34.595</u> | <u>1:49.714</u> | 189 |
| 7 | 14.314 | 17.361 | 37.470 | 31.617 | 1:40.762 | 227 | | | | | | | |
| 8 | 15.283 | 19.230 | 45.125 | 2:21.005 | 3:40.643 | 226 | | | | | | | |
| 9 | 19.453 | 18.251 | 39.908 | 33.141 | 1:50.753 P | | | | | | | | |
| 10 | 14.475 | 17.707 | 38.644 | 31.928 | 1:42.754 | 226 | | | | | | | |
| 11 | 14.271 | 17.082 | 37.350 | <u>31.385</u> | <u>1:40.088</u> | 226 | | | | | | | |


Chief Time Keeper - Scott Laing

Clerk of Course - Tom Williams



Computime Race Timing Systems Pty Ltd © 1996
Licensed to Computime Race Timing Systems
www.computime.com.au

COMPUTIME RACE TIMING SYSTEMS PTY LTD
9 Timber Lane, Glen Waverley, Vic 3150. Ph : 0418 17 13 17
E-mail : scott@computime.com.au



2016



AUSTRALIAN SUPERBIKE CHAMPIONSHIP

PRESENTED BY



Winton Park Raceway - Vic



Round 6 Sept 30 - Oct 2



SUPERBIKE Practice 1

Date: 30/09/16
Event: P05
Weather: Mostly cloudy - 11.4C
Track: Wet - Temp: 14.9C


Started at: 10:23:13
Laps: 25 Min
Starters: 14
Printed at: 10:55

FASTEST LAPS SEQUENCE

| Race Time | No | Name | Machine | Fastest Lap | On Lap |
|-----------|----|----------------------|-----------------|-------------|--------|
| 2:06.455 | 77 | Adam SENIOR (WA) | Yamaha YZF-R1 | 2:00.011 | 1 |
| 2:40.621 | 27 | Jamie STAUFFER (NSW) | Honda CBR RR SP | 1:52.673 | 1 |
| 3:54.521 | 77 | Adam SENIOR (WA) | Yamaha YZF-R1 | 1:48.066 | 2 |
| 3:55.091 | 3 | Ryan HAMPTON (NZ) | Suzuki GSX-R | 1:46.794 | 2 |
| 4:24.247 | 27 | Jamie STAUFFER (NSW) | Honda CBR RR SP | 1:43.626 | 2 |
| 5:41.446 | 33 | Sloan FROST (NZ) | Suzuki GSX-R | 1:43.148 | 3 |
| 6:04.965 | 27 | Jamie STAUFFER (NSW) | Honda CBR RR SP | 1:40.718 | 3 |
| 11:05.022 | 17 | Troy HERFOSS (NSW) | Honda CBR RR SP | 1:37.601 | 3 |
| 12:41.084 | 17 | Troy HERFOSS (NSW) | Honda CBR RR SP | 1:36.062 | 4 |

Chief Time Keeper - Scott Laing

Clerk of Course - Tom Williams



Computime Race Timing Systems Pty Ltd © 1996


Licensed to Computime Race Timing Systems

www.computime.com.au

COMPUTIME RACE TIMING SYSTEMS PTY LTD

9 Timber Lane, Glen Waverley, Vic 3150. Ph : 0418 17 13 17

E-mail : scott@computime.com.au



2016**YMF**
YAMAHA MOTOR FINANCE**AUSTRALIAN SUPERBIKE CHAMPIONSHIP**


PRESENTED BY

**Winton Park Raceway - Vic****Round 6**
Sept 30 - Oct 2**SUPERBIKE**
Practice 1Date: 30/09/16
Event: P05
Weather: Mostly cloudy - 11.4C
Track: Wet - Temp: 14.9CStarted at: 10:23:13
Laps: 25 Min
Starters: 14
Printed at: 10:55**BEST PARTIAL TIMES**

| Pos | Split 1 | | Split 2 | | Split 3 | | Split 4 | | LAP | | Ideal | Fastest |
|-----|-------------|--------|-------------|--------|-------------|--------|-------------|--------|-------------|----------|----------|---------|
| | Name | Time | Name | Time | Name | Time | Name | Time | Name | Time | | |
| 1 | T. HERFOSS | 13.638 | T. HERFOSS | 16.194 | J. STAUFFER | 35.576 | T. HERFOSS | 30.251 | T. HERFOSS | 1:36.062 | 1:36.062 | |
| 2 | G. ALLERTON | 13.905 | G. ALLERTON | 16.454 | T. HERFOSS | 35.979 | J. STAUFFER | 30.777 | J. STAUFFER | 1:37.567 | 1:37.568 | |
| 3 | C. HALLIDAY | 14.114 | M. JONES | 16.736 | G. ALLERTON | 36.283 | S. FROST | 31.327 | G. ALLERTON | 1:38.039 | 1:38.965 | |
| 4 | M. JONES | 14.411 | J. STAUFFER | 16.737 | M. JONES | 36.857 | C. HALLIDAY | 31.385 | C. HALLIDAY | 1:39.612 | 1:40.088 | |
| 5 | D. FALZON | 14.412 | C. HALLIDAY | 16.965 | C. HALLIDAY | 37.148 | G. ALLERTON | 31.397 | M. JONES | 1:39.695 | 1:40.180 | |
| 6 | J. STAUFFER | 14.477 | D. FALZON | 17.082 | S. FROST | 37.370 | D. FALZON | 31.598 | S. FROST | 1:40.482 | 1:40.559 | |
| 7 | S. FROST | 14.635 | S. FROST | 17.150 | D. FALZON | 37.415 | M. JONES | 31.691 | D. FALZON | 1:40.507 | 1:40.507 | |
| 8 | R. HAMPTON | 14.776 | R. HAMPTON | 17.517 | N. SPITERI | 37.596 | R. HAMPTON | 32.935 | R. HAMPTON | 1:43.096 | 1:44.501 | |
| 9 | B. BEATON | 15.046 | N. SPITERI | 17.966 | R. HAMPTON | 37.868 | N. SPITERI | 33.152 | N. SPITERI | 1:45.015 | 1:49.032 | |
| 10 | J. WATERS | 15.469 | J. WATERS | 18.229 | A. SENIOR | 38.518 | B. BEATON | 33.748 | A. SENIOR | 1:46.565 | 1:48.066 | |
| 11 | A. SENIOR | 15.847 | A. SENIOR | 18.292 | B. BEATON | 39.304 | A. SENIOR | 33.908 | B. BEATON | 1:46.775 | 1:46.775 | |
| 12 | B. SCHMIDT | 16.068 | B. BEATON | 18.677 | B. SCHMIDT | 40.206 | J. WATERS | 34.391 | B. SCHMIDT | 1:49.710 | 1:49.714 | |
| 13 | N. SPITERI | 16.301 | B. SCHMIDT | 18.841 | J. WATERS | 42.294 | B. SCHMIDT | 34.595 | J. WATERS | 1:50.383 | 2:02.220 | |
| 14 | P. BERRY | 17.235 | P. BERRY | 20.879 | P. BERRY | 43.497 | P. BERRY | 37.077 | P. BERRY | 1:58.688 | 1:59.032 | |

Chief Time Keeper - Scott Laing

Clerk of Course - Tom Williams

Computime Race Timing Systems Pty Ltd © 1996
Licensed to Computime Race Timing Systems
www.computime.com.au**COMPUTIME RACE TIMING SYSTEMS PTY LTD**
9 Timber Lane, Glen Waverley, Vic 3150. Ph : 0418 17 13 17
E-mail : scott@computime.com.au